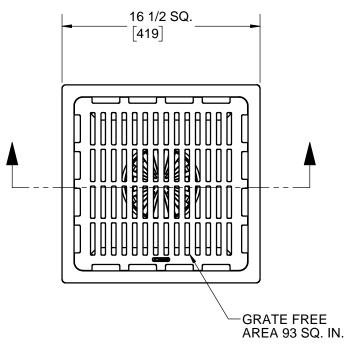
JOSAM 49400-LF-NB SERIES SQUARE CAST IRON 6-1/4" DEEP SUPER-FLO-SEPTOR® FLOOR SINK WITH ACID RESISTING INTERIOR, BOTTOM OUTLET, ALUMINUM INTERNAL DOME STRAINER, NIKALOY SANITARY SLOPED RIM AND NIKALOY LIGHT-DUTY, ANTI-TILTING, SUPER-FLO® GRATE.

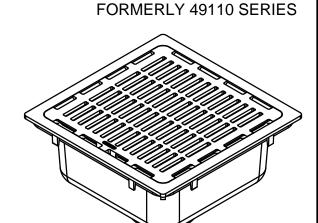
SANITARY FLOOR SINK

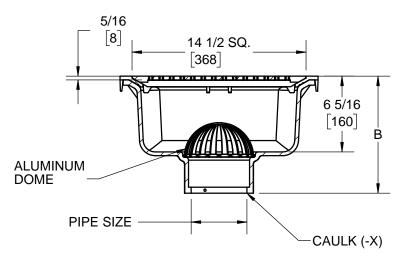
16" SQUARE TOP, 6" DEEP

SERIES 49400-LF-NB

SLOT WIDTH 1/2"







PIPE SIZE	В
3"	9-3/4"
4"	9-3/4"
6"	10-1/8"

NOTE: 49403 USES 49404 BODY WITH 4x3 REDUCER

X	-LF	LESS FLANGE	
X	-NB	NICKEL BRONZE TRAFFIC TOP	
	-LG	LESS GRATE	
	-3	HALF (1/2) GRATE	
	-4	THREE-QUARTER (3/4) GRATE	
	-7	FULL GRATE WITH 2-1/2" CENTER OPENING	
	-VP	SECURED GRATE, VANDAL-PROOF SCREWS	
	-16	GRATE WITH 4" ROUND FUNNEL	
	-17	GRATE WITH 6" ROUND FUNNEL	
	-18	GRATE WITH 9" x 3-1/2" OVAL FUNNEL	

	-31	SEDIMENT BUCKET, ALUMINUM
	-33	SEDIMENT BUCKET, ACID RESISTANT FINISH
*	-35	BUCKET LINER (STAINLESS STEEL MESH)
	-43	INTERNAL DOME STRAINER, ACID RESISTANT FINISH
	-45	LESS INTERNAL DONE STRAINER
	-55	1/2" PRIMER TAP (6"), ADAPTER 88450 PROVIDED (3"-4")

FOR PAINTED OR GALVANIZED, SEE 37960 SERIES

*MUST ALSO SPECIFY -31 OR -33 OPTION

DATE OF LAST CHANGE: 7/06/18

DIMENSIONS ARE SUBJECT TO MANUFACTURERS TOLERANCES AND CHANGE WITHOUT NOTICE. WE CAN ASSUME NO RESPONSIBILITY FOR USE OF SUPERSEDED OR VOID DATA.



NOTES