S0710 (-27)

⋖

NONE

07/11/01

APPROVED BY A

CR

3

IGURE JUMBER

AND CHANGE

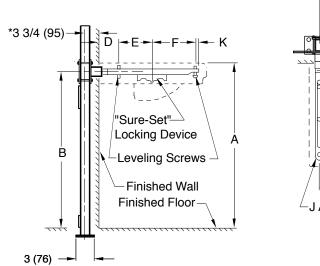
SUPERSEDED OR VOID DATA

USE OF

WE CAN ASSUME NO RESPONSIBILITY FOR

ABOR SAVER® LAVATORY SUPPORT FLOOR MOUNTED WITH CONCEALED ARMS

FOR FLAT SLAB WHEELCHAIR PATIENTS LAVATORY



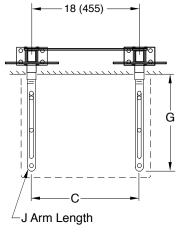
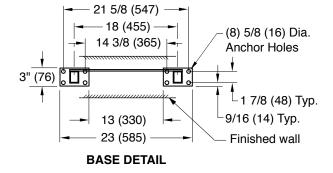


Fig. 0710 (-27) ... FOR HIGH BACK LAVATORIES (shown)

NOTE: The rough-in dimensions listed on this drawing are based on current information available to Jay R. Smith by the fixture manufacturers. We recommend that you verify these dimensions with the fixture manufacturer. We will not accept responsibility for rough-in dimension changes by the fixture manufacturer.

NOTE: *This dimension includes a wall thickness of 1/2". For greater wall thickness, specify centerline of upright to finished wall dimension.

NOTE: Dimensions shown in parentheses are in millimeters.



ROUGHING-IN TABLE

		Fi	FIXTURE MFG.		NAME		NUMBER		SIZE		
	Α	В	С	D	E	F		G	J		K
١											

DCBA	12/09/02 7/16/02	Revised Plate Configuration Revised per George Flegel Changed Fig. 0700 to 0710 Changed Hole Size in Base	JJ JJ RN JJ	CL AM AM AM	WEIGHT POUNDS	VOLUME CUBIC FEET	FIGURE NUMBER (-27)
REV.	DATE	DESCRIPTION	BY	CKD. BY			0110(21)