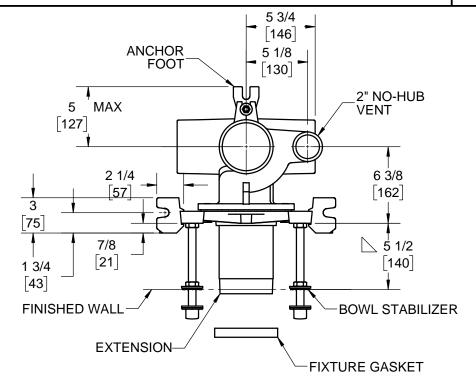
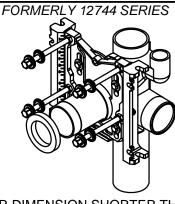
CLOSET CARRIER

VERTICAL WITH RIGHT HAND VENT

SERIES

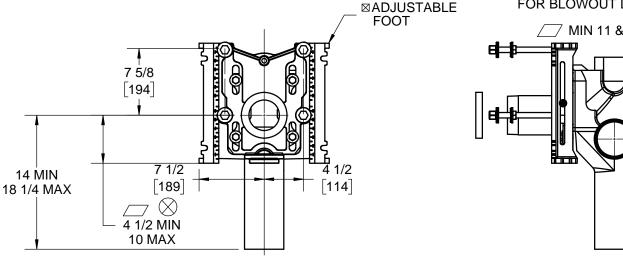
12714-RH4





- igspace FOR DIMENSION SHORTER THAN 5-1/2" (1" MIN) CUT EXTENSION. FOR LONGER EXTENSION (10-1/2" MAX) SPECIFY (-10)
- ☑ RECOMMEND FEET BE SECURED TO FLOOR WITH 1/2" BOLTS AND ANCHORS (BY OTHERS).
- igotimes for siphon jet roughing OVER 6" OR BLOWOUT **ROUGHING OVER 12-1/2"** SPECIFY ON ORDER.

SIPHON JET DIMS SHOWN. FOR BLOWOUT DIMS, USE:



 N 11 & MAX	16-1/2"
ПП	
	12 5/8
	[321]

	-XSD	EXTRA SPECIAL-DUTY 1,000 LB CARRIER	
	-PF	PYLON FOOT, STD.	
	-OR	O-RING CARRIER	
	-SD	SPECIAL-DUTY 500 LB. CARRIER	
	-HS	HUB & SPIGOT	
Х	-RH4	RIGHT-HAND 4" NO-HUB BRANCH	
	-HLH4	LEFT-HAND 4" HUB BRANCH	
	-VP	VANDAL-PROOF TRIM	
	-1	POSITIONING FRAME	

-6	SUPPLY PIPE SUPPORT (SPECIFY TYPE OF PIPE)
-10	ABS EXTENSION THROUGH 10-1/2" WALL
-24	FLOOR MOUNTED BACK OUTLET CHINA BOWL
-30	CAST IRON ADJ. EXTENSION W/ CONNECTOR
-30-2	CAST IRON ADJ. EXTENSION W/ CONNECTOR & TEST CAP
-32	CARRIER FOR WIDE CHASE INSTALLATIONS
-35	CARRIER FOR WHEELCHAIR HIGH ROUGH
-50	NO-HUB AUXILIARY INLET, OPPOSITE VENT
-54	THREADED AUXILIARY INLET, OPPOSITE VENT

DATE OF LAST CHANGE: 5/30/18

DIMENSIONS ARE SUBJECT TO MANUFACTURERS TOLERANCES AND CHANGE WITHOUT NOTICE.
WE CAN ASSUME NO RESPONSIBILITY FOR USE OF SUPERSEDED OR VOID DATA.



NOTES