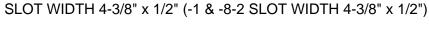
JOSAM 76600 SERIES COATED CAST IRON 12" x 24" RECTANGULAR MEDIUM-DUTY SECTIONAL TRENCH GRATE.

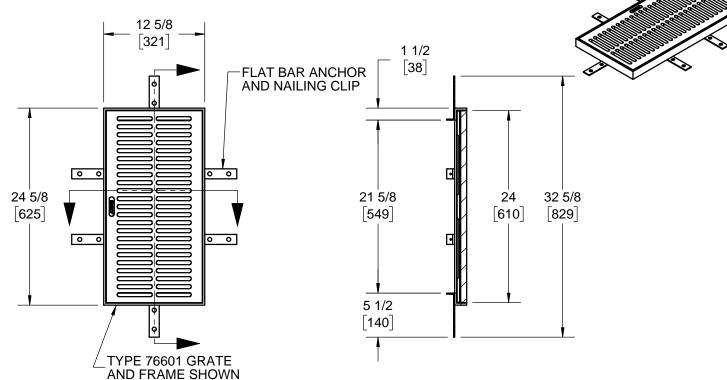
TRENCH DRAIN

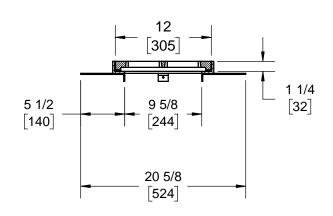
MEDIUM-DUTY RECTANGULAR

SERIES

76600







DESIGN REPEATED

766_ _

 $^{\prime}$ C' = (# OF GRATES x 12") + 5/8" INSIDE CHANNEL WIDTH = $^{\prime}$ C' - 3" GRATE FREE AREA (EACH) 90 SQ. IN. GRATE ONLY DIMENSIONS = 24" x 12" x 1-1/4" FRAME MADE OF 1-1/2" x 1-1/2" x 1/4" ANGLE

(INDICATE ## OF GRATES)

-1	SATIN FINISH NIKALOY GRATE, STAINLESS STEEL FRAME
-7	DUCTILE IRON GRATE
-8-2	ALL BRONZE WITH SATIN FINISH TOP
-VP	SECURED GRATE, VANDAL-PROOF SCREWS
-40	GALVANIZED

DATE OF LAST CHANGE: 7/03/18

DIMENSIONS ARE SUBJECT TO MANUFACTURERS TOLERANCES AND CHANGE WITHOUT NOTICE. WE CAN ASSUME NO RESPONSIBILITY FOR USE OF SUPERSEDED OR VOID DATA.



NOTES