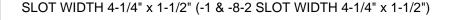
JOSAM 76700 SERIES COATED CAST IRON 12" x 24" RECTANGULAR HEAVY-DUTY SECTIONAL TRENCH GRATE.

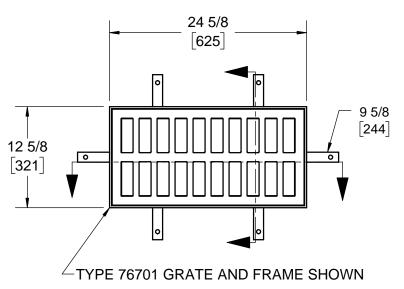
TRENCH DRAIN

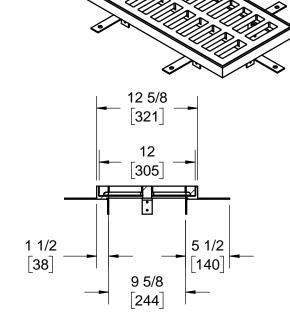
HEAVY-DUTY RECTANGULAR

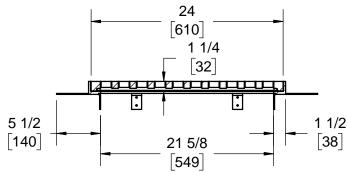
SERIES

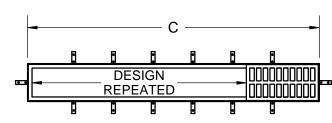
76700











767__

'C' = (# OF GRATES x 24") + 5/8" INSIDE CHANNEL WIDTH = 'C' - 3" GRATE FREE AREA (EACH) 100 SQ. IN. GRATE ONLY DIMENSIONS = 24" x 12" x 1-1/4" FRAME MADE OF 1-1/2" x 1-1/2" x 1/4" ANGLE

(INDICATE ## OF GRATES)

-1	SATIN FINISH NIKALOY GRATE, STAINLESS STEEL FRAME
-7	DUCTILE IRON GRATE
-8-2	ALL BRONZE WITH SATIN FINISH FINISH TOP
-VP	SECURED GRATE, VANDAL-PROOF SCREWS
-40	GALVANIZED

DATE OF LAST CHANGE: 7/03/18

DIMENSIONS ARE SUBJECT TO MANUFACTURERS TOLERANCES AND CHANGE WITHOUT NOTICE. WE CAN ASSUME NO RESPONSIBILITY FOR USE OF SUPERSEDED OR VOID DATA.



NOTES